# TUBE CLEANING

maximize productivity.

0000000000

### 00000000000000 Versatile, portable and quick to setup. Fully integrated systems for single, dual and triple flex lance exchanger tube cleaning. Designed to increase safety and **HOSE TRACTOR** Intuitive to use and dependable in extreme conditions. 3-D tank **CONTROL BOX** Durable, lightweight and easy to use. **AIR KNIFE** Removes contamination on hoses, improving traction and prolonging life. **AUTOSTROKE** Automatically senses blockages and aids in cleaning plugged tubes, saving time and money. **GUIDE TUBE ASSEMBLY** Easily adjusts to match tube pitch, no tools required. **SNOUT** Increases safety and prevents lances from tangling. **HOSE CONTAINMENT** Increases safety, prolongs life and simplifies transport. **DUMP VALVE** Dump Valves ranging from 15-40k psi (1000-2800 bar). **SUPPLY HOSES** HOSE CONTAINMENT SYSTEM Available in a wide variety of sizes to deliver optimal cleaning for any tube bundle.

**LIGHTWEIGHT POSITIONER** 



#### **MULTIPLE MOUNTING OPTIONS**

For pipes with or without a flange



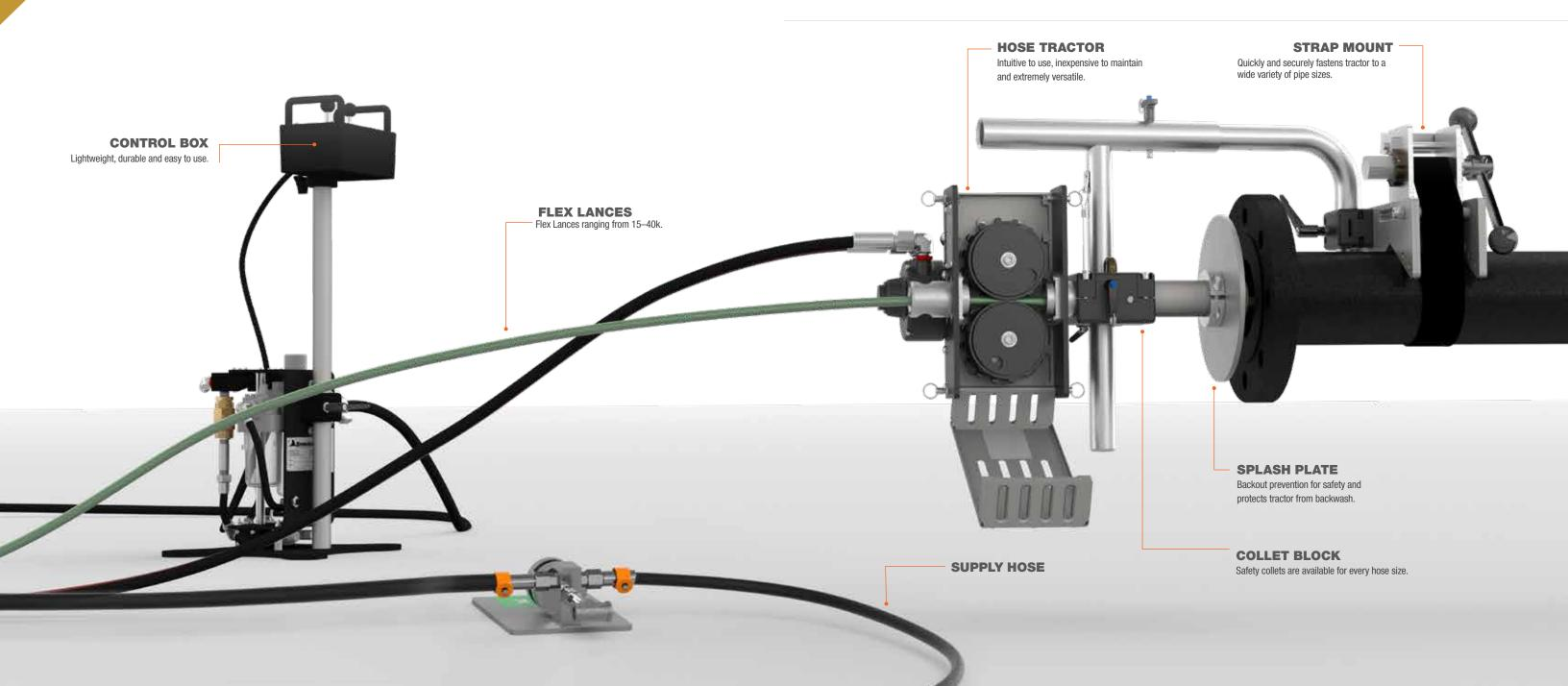
#### **FLANGE MOUNT**

Versatile mount with cam-lock attachment for quick setup.



#### **STRAP MOUNT**

For pipes without a flange or off-axis mounting.



# FURNACE & BOILER CLEANING

#### **CABLE SWIVEL TOOL (CST)**

The patented CST-AIR has a unique hollow-shaft design allowing it to slide on a 3/8 in. (9.5 mm) diameter stretched cable (not supplied) for cleaning hard to access equipment like furnaces and boilers. The CST uses a separate pulling cable or an Autobox ABX-PRO for propulsion, and head rotation is powered by an air motor.

- Extension nipples adapt the tool to various vessel sizes and improve jet quality by reducing stand-off distance
- Ideal for cleaning Direct Fired Furnaces, Superheaters, Economizers, Boilers, Reformers, Cokers and Precipitators



Use an AutoBox ABX-PRO tractor to drive the CST and eliminate the need for a pulling cable. The ABX-PRO delivers consistent and remotely adustable forward and reverse speed for effective cleaning.







#### **FLEXIBLE 6-PORT HEAD**

Configured with 2 ports @  $90^{\circ}$ , 2 ports @  $80^{\circ}$ , 1 port @  $70^{\circ}$  and 1 port @  $110^{\circ}$ . Simply select the ports needed for the job and plug the others. Extension nipples further adapt the tool to various vessel sizes and improve jet quality by reducing stand-off distance.

TOOL MODEL	PRESSURE RANGE	FLOW RANGE	INLET CONNECTION	ROTATION SPEED	ROTATION RANGE	WEIGHT
CST-AIR	Up to 10k psi (700 bar)	Up to 170 gpm (640 I/min)	2 x 1" NPT	5-60 rpm	360°	46 lb (21 kg)




TOOL MODEL	PRESSURE RANGE	FLOW RANGE	INLET CONNECTION	ROTATION SPEED	LINEAR SPEED	STROKE LENGTH
BFW-100	10k psi (700 bar)	300 gpm (1140 l/min)	1" NPT	10-50 rpm	8-35 ft/min (2.4-11 m/min)	Up to 24 ft (7.3 m)



CAN BE MOUNTED ON EXISTING STANDS IF MOBILE CART IS NOT REQUIRED







**DUMP VALVE** 

StoneAge supplies a complete line of Dump Valves ranging from 15–40k.

LARGE DIAMETER TANKS THAT HAVE AN ACCESSIBLE CENTER OPENING CAN EFFECTIVELY BE CLEANED USING A 2-D ROTATING TOOL THAT IS SLOWLY RAISED OR LOWERED WITH THE ABX-500 TO ACHIEVE COMPLETE COVERAGE. WHEN THIS IS NOT POSSIBLE, DUE TO CENTRAL OBSTRUCTIONS SUCH AS AGITATORS, THE BEST SOLUTION IS TO USE A 3-D TANK CLEANING TOOL AND A POSITIONING BOOM.

# **AUTO HOSE TRACTOR**

- Remote hose feed tractor increases productivity and reduces operator fatique
- Handles hose sizes from 0.56-1.75 in (14-4 mm 0D) with no modifications
- ✓ Hose clamp pressure and feed rates can be remotely adjusted
- Operates in horizontal or vertical position for tank and pine cleaning
- Passes hose couplings up to 1.75 in (45 mm OD) for long runs

HOSE SIZE	0.56-1.75 in. 14-45 mm 0D
MAX. HOSE CRIMP	1.75 in. 45 mm OD
HOSE FEED RATE	1–30 ft/min 0.3–9.1 m/min
PUSH/PULL FORCE	Up to 200 lbs 90 kg
MAX. AIR PRESSURE	125 psi 0.86 MPa
DIMENSIONS	8.3 x 16.9 x 8.2 in. 211 x 429 x 208 mm
WEIGHT	90 lbs 22 kg

# **POSITIONING BOOMS**

#### **POSITIONING BOOMS**

Large tanks and vessels can be among the most difficult cleaning challenges due to their size, limited access and internal geometries. We can offer several positioning booms that pair with our 3D tools to clean tanks without requiring operator entry.

The use of a positioning boom allows you to safely place the tool closer to the surface to be cleaned and away from obstructions for optimal results.

#### **SIMPLE BOOMS**

Positioners provide up to 19 ft (5.8 m) of reach for the 3-D tank cleaner in addition to tilt and rotation adjustments. Intended for vertical or near vertical applications.

- **Solution** Easily adjustable extension/retraction lengths means the cleaning nozzle can be extended or retracted to a variety of insertion depths for better cleaning coverage
- 24 in. (610 mm) aluminum mounting plate secures to the vessel during cleaning operation, increasing operator safety
- Inspection hatch allows for line of sight placement of cleaning head to check cleaning progress
- Portable and quick setup; since no special tools required to position head

#### **SIMPLE BOOM SPECIFICATIONS**

	SB-H	SB-P16	
MAX. PRESSURE	N/A	10k psi (700 bar)	
MAX. FLOW	50 gpm (190 l/min)	150 gpm (570 l/min)	
INLET CONNECTIONS	1/2" NPT or 1-12 "M"	1" NPT	
MAX. HOSE I.D.	0.5 in. (13 mm)	N/A	
MAX. END FITTING	1.5 in. (38 mm)	N/A	
WEIGHT	80 lb (36 kg)	80 lb (36 kg)	






Pro-Drive tractor is the simple boom to automate the hose feed for increased safety.

#### **TELEBOOM**

The TeleBoom is designed to hold and position most types of waterblast cleaning nozzles. It is particularly useful for placing rotary nozzle heads inside tanks and vessels. It is intended only for vertical or near vertical applications.

- Lightweight and compact for portability
- **♥** Three positioning functions: Telescope, Angle and Rotate
- ✓ All of the functions are driven by hand operated wheel cranks
- Attaches to various size manway openings by means of custom made adapter plates



#### **TELEBOOM SPECIFICATIONS**

MODEL	TB-6-TR	TB-8-TR	TB-10-TR
MAX. PRESSURE	22k psi 1500 bar	22k psi 1500 bar	22k psi 1500 bar
MAX. FLOW	100 gpm 380 l/min	100 gpm 380 I/min	100 gpm 380 l/min
INLET CONNECTIONS	3/4" NPT, 3/4" MP or M24	3/4" NPT, 3/4" MP or M24	3/4" NPT, 3/4" MP or M24
MAX. HOSE I.D.	3/4 in. 19 mm	3/4 in. 19 mm	3/4 in. 19 mm
COLLAPSED LENGTH	6.5 ft 2.0 m	8.5 ft 2.6 m	10.5 ft 3.2 m
MAX. REACH	13 ft 4.0 m	19 ft 5.8 m	25 ft 7.6 m
WEIGHT	120 lb 55 kg	130 lb 59 kg	140 lb 63 kg

#### **EXTENSION BOOM**

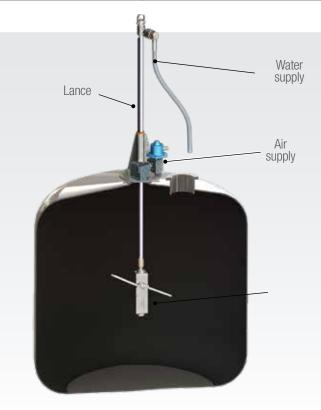
This Extension Boom allows the operator to raise and lower a 3D tool at different speed rates. The extension boom utilizes a durable rack and pinion drive to position the vertical lance. The lance can be stopped at any height and offers a maximum stroke length of 12 feet, and the mounting flange can be customized to fit your tank opening.

#### **CONTROL BOX**

Control Box which manages the air supply to the boom, controls the vertical position and linear speed of the lance. This Control Box can be modified to fit your specific application.

#### **EXTENSION BOOM SPECIFICATIONS**

	EB-100		
MAX. PRESSURE	12k psi (830 bar)		
LINEAR SPEED	8-45 in./min (0.2-1.1 m/min)		
MAX. STROKE LENGTH	12 ft (3.7 m)		
INLET CONNECTION	3/4" NPT		



# **3D TANK CLEANING**

#### **BRIO-100**

The BRIO-130 is a powerful and highly adaptable 3-D cleaning tool designed to easily adjust to a wide range of pump capacities, working pressures and cleaning applications. The body of the TR-130 rotates in one axis while the arms rotate in another, providing full cleaning coverage of all tank surfaces without requiring operator entry.


PRESSURE RANGE	2-22k psi (138-1500 bar)
FLOW RANGE	10-81 gpm (38-307 l/min)
TOTAL WEIGHT	35 lbs (16 kg)

#### **BRIO-200**

The offered product is the industry's most powerful 3-D tool. It is capable of delivering flows up to 220 gpm (830 l/min) with minimal pressure loss. Applying higher flows allows contractors to remove thicker deposits and deliver longer and harder hitting jets from further distances. Ideal for cleaning hard applications such as large tanks and difficult materials such as coke deposits.

PRESSURE RANGE	8-15k psi (550-1000 bar)
FLOW RANGE	50-220 gpm (190-830 l/min)
TOTAL WEIGHT	100 lbs (45 kg)

- Small entry diameter enables access to more tanks and vessels
- If the arms hit an internal obstruction while in operation, the Torus simply stops rotating without damaging the gear mechanism
- Minimal pressure loss which provides more power delivery than other tools on the market
- Interchangeable manifolds and couplings allow the operator to use the Torus on different pumps ranging from 10k psi (700 bar) to 20k psi (1500 bar)
- ✓ Wide range of accessories are available including positioning devices, cage centralizers and extensions help adapt the Torus to specific needs and jobs



#### BRIO – CAGE CENTRALIZER

The BRIO cage-style centralizer. Ideal for applications where debris or internal structures may interfere with the cleaning operation.



#### **EXTENSION NIPPLES**

Includes two standard 8 in. (203 mm) extension nipples. Longer nipples can be used up to 48 in. (1200 mm). Custom lengths are available on request.



#### **LIFTING ASSEMBLY**

The BRIO-200 comes with a heavy lifting assembly. Includes two quick release pins, two ring attachments and a choice of P16 or MP16 coupling.



#### **BRIO INDISTRIAL CLEANING**

# **2D TANK CLEANING**

#### **BJV**

The BJV is our most versatile line of controlled rotary tools. The highly configurable design makes them ideal for cleaning tanks or large pipes. A variety of head and jetting options can be combined with extension arms to easily customize the tool for cleaning large diameter vessels.



- Easy to pair with Control Box for hands-free tank cleaning
- Add extension arms to reduce stand off distance in large vessels
- Can be configured for fast or slow rotation speed depending on the material being cleaned
- Interchangeable heads allow the tool to be used with any type of pump
- Simple nozzle changes allow operators to configure for multiple cleaning applications

#### **EXTENSION ARMS**

Add custom length extension arms to reduce stand off distance and deliver maximum cleaning power in any size tank or vessel.



TOOL MODEL	PRESSURE RANGE	FLOW RANGE	ROTATION SPEED	INLET CONNECTION	WEIGHT	MAX. WATER TEMPERATURE
BJVE-P16	2–10k psi (140–700 bar)	20–200 gpm (76–757 l/min)	25–95 rpm (Slow) 50-200 rpm (Medium) 85–300 rpm (Fast)	1" NPT	8.5 lbs (3.9 kg)	160 °F (70 °C)
BJVE-P12	2–15k psi (140–1000 bar)	12–100 gpm (45–380 l/min)	20–95 rpm (Slow) 40-190 (Medium) 70–275 rpm (Fast)	3/4" NPT	8.5 lbs (3.9 kg)	160 °F (70 °C)
BJVE-M24	2–22k psi (140–1500 bar)	12–100 gpm (45–380 l/min)	20-95 rpm (Slow) 40-190 (Medium) 70-275 rpm (Fast)	M24	(8.5 lbs (3.9 kg)	160 °F (70 °C)
BJVE-MP12	2–22k psi (140–1500 bar)	10–60 gpm (38–230 l/min)	20–95 rpm (Slow) 40-190 rpm (Medium) 70–275 rpm (Fast)	3/4" MP	8.5 lbs (3.9 kg)	160 °F (70 °C)
BJV-H9	20–40k psi (1400–2800 bar)	3.4–20 gpm (13–76 l/min)	20–60 rpm (Slow Fluid) 90–250 rpm (Fast Fluid)	9/16" HP	9.3 lbs (4.4 kg)	160 °F (70 °C)

FOR MORE INFORMATION PLEASE CONTACT YERNUR METAL ||| EXECUTIVE DIRECTOR

**BR INDUSTRIAL OPERATIONS (BRIO) LLP** 

Tel: +7 (702) 345 07 12 E-MAIL:metal@br-industrial.kz WEBSITE:https://www.br-industrial.kz